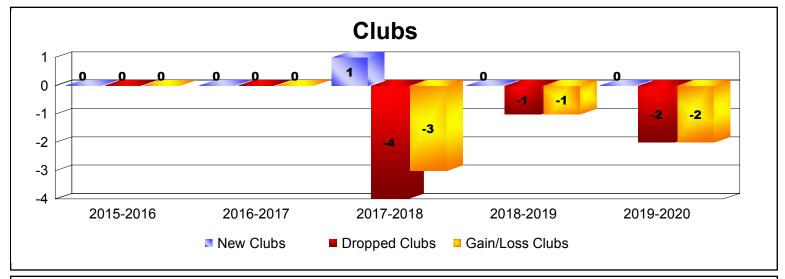
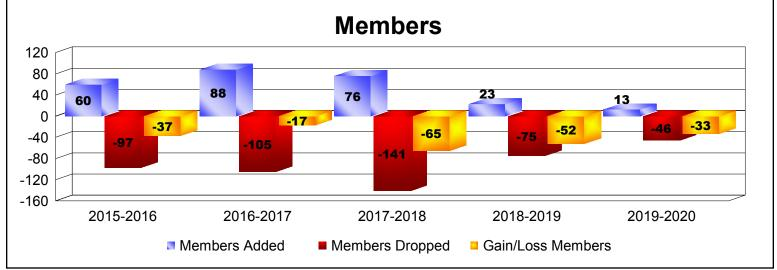
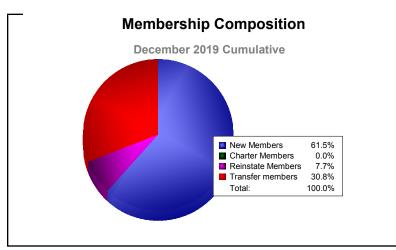
District T 2

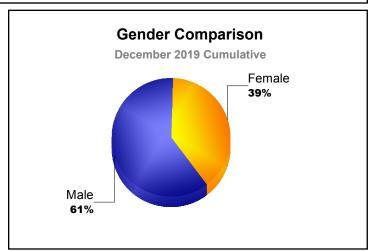
As of December 2019 Cumulative

Year	New Clubs	Dropped Clubs	Gain/ Loss Clubs	New Members	Charter Members	Reinstate Members	Transfer Members	Total Member Added	Total Members Dropped	Gain/ Loss Members
2015-2016	0	0	0	46	0	9	5	60	-97	-37
2016-2017	0	0	0	75	0	4	9	88	-105	-17
2017-2018	1	-4	-3	50	20	1	5	76	-141	-65
2018-2019	0	-1	-1	16	1	3	3	23	-75	-52
2019-2020	0	-2	-2	8	0	1	4	13	-46	-33
Average	0	-1	-1	39	4	4	5	52	-93	-41









MBR0065 Page 1 of 1 1/6/2020 4:35:57AM